Tau mass measurement at KEDR

- A. G. Shamov^a for KEDR Collaboration*
- V. V. Anashin^a, V. M. Aulchenko^a, E. M. Baldin^a, A. K. Barladyan^a, A. Yu. Barnyakov^a,
- M. Yu. Barnyakov^a, S. E. Baru^a, I. V. Bedny^a, O. L. Beloborodova^a, A. E. Blinov^a, V. E. Blinov^a,
- A. B. Bobrov^a, V. S. Bobrovnikov^a, A. V. Bogomyagkov^a, A. E. Bondar^a, D. V. Bondarev^a,
- A. R. Buzykaev^a, S. I. Eidelman^a, Yu. M. Glukhovchenko^a, V. V. Gulevich^a, S. E. Karnaev^a,
- G. V. Karpov^a, S. V. Karpov^a, V. A. Kiselev^a, S. A. Kononov^a, T. A. Kozlova^a, K. Yu. Kotov^a,
- E. A. Kravchenko^a, E. V. Kremyanskaya^a, V. F. Kulikov^a, G. Ya. Kurkin^a, E. A. Kuper^a, E. B. Levichev^a,
- D. A. Maksimov^a, V. M. Malyshev^a, A. L. Maslennikov^a, A. S. Medvedko^a, O. I. Meshkov^a, S. I. Mishnev^a,
- I. I. Morozov^a, N. Yu. Muchnoi^a, V. V. Neufeld^a, S. A. Nikitin^a, I. B. Nikolaev^a, I. N. Okunev^a,
- A. P. Onuchin^a, S. B. Oreshkin^a, I. O. Orlov^a, A. A. Osipov^a, S. V. Peleganchuk^a, S. S. Petrosyan^a,
- S. G. Pivovarov^a, P. A. Piminov^a, V. V. Petrov^a, A. O. Poluektov^a, I. N. Popkov^a, G. E. Pospelov^a,
- V. G. Prisekin^a, A. A. Ruban^a, V. K. Sandyrev^a, G. A. Savinov^a, A. G. Shamov^a, D. N. Shatilov^a,
- B. A. Shwartz^a, E. A. Simonov^a, S. V. Sinyatkin^a, Yu. I. Skovpen^a, A. N. Skrinsky^a, V. V. Smaluk^a,
- A. M. Sukharev^a, A. A. Talyshev^a, V. A. Tayursky^a, V. I. Telnov^a, Yu. A. Tikhonov^a, K. Yu. Todyshev^a,
- G. M. Tumaikin^a, Yu. V. Usov^a, A. I. Vorobiov^a, A. N. Yushkov^a, V. N. Zhilich^a, V. V. Zhulanov^a,
- A. N. Zhuravlev^a

^aBudker Institute of Nuclear Physics Lavrentiev prospect 11, Novosibirsk, 630090 Russia

The status of the experiment on the precise τ lepton mass measurement running at the VEPP-4M collider with the KEDR detector is reported. The mass value is evaluated from the $\tau^+\tau^-$ cross section behavior around the production threshold. The preliminary result based on 15.2 pb⁻¹ of data is $m_{\tau} = 1776.69^{+0.17}_{-0.19} \pm 0.15$ MeV.

1. Introduction

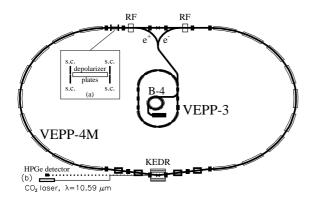
The τ lepton mass m_{τ} is one of the fundamental characteristics of the Standard Model. Together with the lifetime and the decay probability to $e\bar{\nu}_e\nu_{\tau}$ this value can be used to test the lepton universality principle which is one of the postulates of the modern Electroweak theory. The world average value $m_{\tau} = 1776.99^{+0.29}_{-0.26} [1]$ is dominated by the result of the BES collaboration [2] which statistical analysis and uncertainty estimations were discussed in Refs. [3] and [4]. Thus, additional measurements are desirable to improve the mass accuracy and ensure future progress in the lepton universality tests.

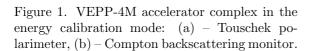
The direct method of the τ mass determination is a study of the threshold behavior of the $\tau^+\tau^-$

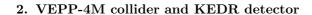
production cross section in e^+e^- collisions as it was done in the experiments [5] and then [2]. The key question of such experiments is the precision of the beam energy determination. The important feature of the present work is an application of two independent methods of the beam energy measurement, while the previous experiments relied on the extrapolation based on the J/ψ and $\psi(2S)$ mesons as reference points.

The detailed description of the KEDR measurement of the τ mass is presented in [6] where the first 6.7 pb⁻¹ of data have been analyzed. Below we remind the principal features of the VEPP-4M collider and the KEDR detector and present the preliminary result on the τ mass obtained using the full statistics of 15.2 pb⁻¹.

^{*}Partially supported by the Russian Foundation for Basic Research, Grant 07-02-00426-a







The VEPP-4M accelerator complex is presented schematically in Figure 1.

The VEPP-4M collider [7] has a circumference of 366 m and operates in a 2×2 bunches mode. The beam energy can vary in the range of $1\div6$ GeV, the peak luminosity at $E_{beam}\approx1.78$ GeV is about $2\cdot10^{30}$ cm⁻²s⁻¹ (the τ production threshold).

Two different methods of the precise beam energy determination are implemented at VEPP-4M.

The first one is the resonant depolarization method [8] first applied for the ϕ mass measurement at VEPP-2 [9]. At VEPP-4M the accuracy of the instant energy calibration by the resonant depolarization is improved to about 10^{-6} . However, the depolarization results have to be interpolated on the data taking period as it was done in [10]. In the long term τ mass experiment the actual accuracy of the energy determination is $(0.5 \div 1.7) \cdot 10^{-5}$ (8÷30 keV).

The second method was developed at the BESSY-I and BESSY-II synchrotron radiation sources [11,12]. It employs the infrared light Compton backscattering and has worse precision (50÷70 keV at the τ threshold) but unlike the

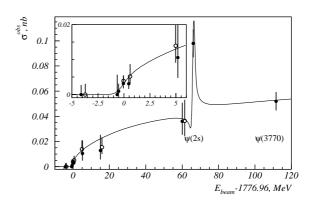


Figure 2. The measured cross section of $e^+e^- \rightarrow \tau^+\tau^-$ versus center-of-mass energy and the fit. Just for illustration the additional data points (open circles) are corrected to the difference of detection efficiencies and shifted in energy to avoid overlap.

resonant depolarization, it can be used during the data taking.

The KEDR detector [13] is a classical type detector with the solenoidal magnetic field. It consists of a vertex detector, a drift chamber, aerogel Cherenkov counters, a liquid krypton calorimeter with the high spatial resolution in the barrel, CsI calorimeters in the endcaps, a time-of-flight system, a superconducting coil, a magnet yoke and a muon system inside it.

The longitudinal segmentation of the calorimeter provides good e/π identification used to select $\tau^+\tau^-$ events.

3. τ mass

To determine m_{τ} the full integrated luminosity of 15.2 pb⁻¹ was collected at nine data points. The beam energy was varied from 1772 to 1889 MeV (see Figure 2). The first point at 1772 MeV containing 1.47 pb⁻¹ of data is well below the threshold and is used to fix the background cross section σ_B . The next three points containing 7.46 pb⁻¹ are in the vicinity of the threshold. They provide the main contribution

to the mass determination. The last nonresonant points being well above the threshold are used to normalize the observed cross section and determine the detection efficiency ε . The data collected at the $\psi(2S)$ peak (about 0.8 pb⁻¹) were used to determine the product $\Gamma_{ee} \times \mathcal{B}(\psi(2S) \to \tau\tau)$ and to correct the cross section at the points at 1838 and 1889 MeV.

The two-prong $\tau^+\tau^-$ events were selected as described in the paper [6]. The number of events found in the vicinity of the threshold increased from 11 in [6] to 26. To cover the difference in the detection efficiency between the old data and the new one collected in 2007, the additional parameter ε' was introduced in the fit.

The measured cross section and the five-parameter fit $(\sigma_B, m_{\tau}, \varepsilon, \Gamma_{ee} \times \mathcal{B}(\psi(2S) \to \tau\tau)$ and $\varepsilon')$ are shown in Figure 2. The fit gives

$$m_{\tau} = 1776.69^{+0.17}_{-0.19} \text{ MeV}$$

and the background cross section is compatible with zero: $\sigma_B = 0^{+0.32}$ pb.

The conservative estimates of the systematic uncertainties are presented in Table 1. The detector related uncertainties still dominate.

Table 1 Estimates of systematic uncertainties of the τ mass.

Beam energy determination	$35\mathrm{keV}$
Detection efficiency variations	$120\mathrm{keV}$
Energy spread determination	$20\mathrm{keV}$
Background dependence on the beam	$20\mathrm{keV}$
energy	
Luminosity measurement instability	$80\mathrm{keV}$
Beam energy spread variation	$10\mathrm{keV}$
Cross section calculation (radiative	30 keV
corrections, $\psi(2S)$ interference)	
Sum in quadratures	150 keV

4. Conclusion

The τ -threshold experiment with the precise beam energy monitoring has been carried out at the VEPP-4M collider with the KEDR detector.

The preliminary result on the τ lepton mass

$$m_{\tau} = 1776.69^{+0.17}_{-0.19} \pm 0.15 \text{ MeV}$$

agrees well with the world average [1]

$$m_{\tau} = 1776.99^{+0.29}_{-0.26} \text{ MeV}$$

and with the recent result from BELLE [14]

$$m_{\tau} = 1776.61 \pm 0.13 \pm 0.35 \text{ MeV}$$

and also our result has better accuracy.

We plan to achieve accuracy of 0.15 MeV of the τ mass on completion of the data analysis.

REFERENCES

- 1. W. M. Yao et al., J. Phys. G 33 (2006) 1.
- J. Z. Bai *et al.* [BES Collaboration], Phys. Rev. D 53 (1996) 20.
- A.G. Shamov, Nucl. Phys. B (Proc. Suppl.) 144 (2005) 113.
- 4. Z.Zheng *et al.*, Nucl.Phys. B(Proc. Suppl.) 144 (2005) 120.
- W. Bacino et al. [DELCO Collaboration], Phys. Rev. Lett. 41 (1978) 13.
- V. V. Anashin et al. [KEDR Collaboration], JETP Lett. 85 (2007) 347.
- 7. V. Anashin et al., VEPP-4M collider: Status and plans, Prepared for 6th European Particle Accelerator Conference (EPAC 98), Stockholm, Sweden, 22-26 Jun 1998.
- A. N. Skrinsky and Y. M. Shatunov, Sov. Phys. Usp. 32 (1989) 548.
- 9. A. Bukin et al., Vth intern. Symp. on High energy physics and elementary particle physics, Warsaw (1975) 138.
- 10. V. M. Aulchenko *et al.* [KEDR Collaboration], Phys. Lett. B 573 (2003) 63.
- R. Klein *et al.*, Nucl. Instrum. Methods A 384 (1997) 293.
- R. Klein *et al.*, Nucl. Instrum. Methods A 486 (2002) 545.
- V. V. Anashin *et al.*, Nucl. Instrum. Methods A 478 (2002) 420 .
- 14. K. Abe et~al. [Belle Collaboration], Phys. Rev. Lett. 99 (2007) 011801